

RESPONSIBLE CONTROL AND GENERATIVE DESIGN TOOLS

A discussion for the future of architectural practice in California and beyond

THIS TIME TOGETHER

1.Introductions

Name

Position

What do you think are we talking about?

Landscape

2. Background

3. Large Language Models vs. Generative design tools

Future

- 4. Responding
- 5. Discussion

(Possibly new) TERMS

Artificial Intelligence - intelligence exhibited by a machine, particularly a computer systems.

It is a field of research in computer science that develops and studies methods and software that enable machines to perceive their environment and uses learning and intelligence to take actions that maximize their chances of achieving defined goals.

CAN AN AI PASS THE ARE?

Hmmmm.



HISTORICAL MILESTONES TO CONSIDER

• 1950s

Early discussions on machine intelligence and consequences by Alan Turing, Norbert Wiener, and others.

1976

Early ethical guidelines for AI proposed by the first AI ethics pioneer, Walter Maner.

2016

Alpha Go, an Al machine, beats human grand master at "Go" strategy game 2021

The EU proposed the world's first legal framework for regulating AI, the AI Act.

• 1960's

Computer Aided
Design conceived
and implemented

• 1990's

Introduction of 3D CAD / Building Information Modeling • 2000's

Introduction of
Building Information
Modeling

LARGE LANGUAGE MODELS - LLM



Large language models are AI systems trained on vast amounts of text data

These models can generate human-like text, making them useful for various applications.



They have the potential to revolutionize content creation and automation

With their ability to understand and generate natural language, LLMs can assist in tasks like writing, summarization, and code generation.



Responsible development and deployment are crucial

LLMs can perpetuate biases present in their training data, and their outputs should be carefully monitored and filtered.

Large language models are powerful tools, but their responsible use and ethical considerations should be prioritized.

MIDJOURNEY - DESIGN A HOSPITAL



CHAT GPT - CAN A "LLM" BE AN ARCHITECT?

Asked to Chat GPT: https://chatgpt.com/

In a metaphorical sense, sure!

While a language model like me isn't designing physical structures, it's architecting responses and generating content based on input and parameters provided.

Just as an architect considers various factors when designing a building, I take into account context, intent, and the nuances of language to generate relevant and coherent responses.

So, while I'm not a traditional architect, you could say there are similarities in the process of creation and design.

CHAT GPT - HOW DO I DESIGN A HOSPITAL?

Designing a hospital involves a comprehensive approach that considers numerous factors to create a space that is functional, efficient, and conducive to healing. Here's a general outline of how I would approach designing a hospital:

Needs Assessment: Understand the specific requirements of the hospital, including the services it will provide, the number of patients it will accommodate, and any special considerations such as pediatric care, geriatric care, or specialized medical units. Site Selection:

Choose a suitable location for the hospital, considering factors such as accessibility, proximity to other medical facilities, transportation options, and available space for future expansion.

Functional Layout: Design the layout of the hospital to optimize patient flow, staff efficiency, and communication between different departments. This includes arranging patient rooms, treatment areas, operating theaters, diagnostic facilities, and administrative offices in a logical and accessible manner. Safety and Compliance: Ensure that the hospital design complies with building codes, healthcare regulations, and safety standards. This includes provisions for fire safety, infection control, accessibility for people with disabilities, and environmental sustainability.

Patient Experience: Pay attention to the comfort and well-being of patients by incorporating elements such as natural light, soothing colors, comfortable furnishings, and quiet areas for relaxation and reflection.

Technology Integration: Integrate advanced medical technologies and information systems into the hospital design to support efficient healthcare delivery, data management, and communication among healthcare providers.

Flexibility and Adaptability: Design the hospital with flexibility to adapt to changing healthcare needs and advances in medical technology. This may involve modular construction, flexible room layouts, and infrastructure systems that can be easily upgraded or expanded. Collaboration and Communication: Foster collaboration and communication among healthcare providers by creating shared spaces, such as conference rooms, break areas, and interdisciplinary care teams, to encourage teamwork and information exchange. Community Engagement: Involve the local community in the hospital design process to ensure that the facility meets the needs and preferences of the people it serves. This may include soliciting input from patients, families, healthcare professionals, and community leaders through surveys, focus groups, and public forums. Continuous Improvement:

Design the hospital with a focus on continuous improvement, feedback, and evaluation to identify opportunities for enhancing patient care, operational efficiency, and staff satisfaction over time. By considering these factors and engaging in a collaborative and iterative design process, architects can create hospitals that are not only functional and efficient but also supportive of the health and well-being of patients, staff, and the community.

CHAT GPT - WHAT IS REQUIRED IN AN MRI SUITE

Designing an MRI suite in a medical facility requires careful planning to ensure patient safety, comfort, and the optimal functioning of the MRI scanner. Here are some key components and considerations for an MRI suite:

Room Layout: The MRI suite typically consists of several areas, including the control room, patient preparation area, and the MRI scanning room itself. These areas should be laid out in a way that allows for efficient workflow and easy access for patients, staff, and equipment.

Magnetic Shielding: MRI scanners generate strong magnetic fields, so the MRI scanning room must be properly shielded to contain the magnetic field and prevent interference with nearby equipment or devices. This often involves installing ferromagnetic shielding materials in the walls, floor, and ceiling of the scanning room.

Safety Protocols: Safety is paramount in an MRI suite. Strict safety protocols should be followed to ensure that patients and staff are protected from the potentially harmful effects of the magnetic field. This includes screening patients for any metal implants or objects that could pose a safety risk in the MRI environment.

RF Shielding: In addition to magnetic shielding, the MRI scanning room must also be shielded from radiofrequency (RF) interference to ensure high-quality imaging. This involves installing RF shielding materials in the walls, floor, and ceiling of the scanning room.

Patient Comfort: MRI scans can be intimidating for some patients, so it's important to design the MRI suite with patient comfort in mind. This may include providing amenities such as comfortable seating, soothing lighting, and calming music to help patients feel more relaxed during the scan.

Accessibility: The MRI suite should be accessible to patients with mobility impairments or disabilities. This may involve providing wheelchair ramps, spacious changing rooms, and other accommodations to ensure that all patients can easily access the MRI scanner.

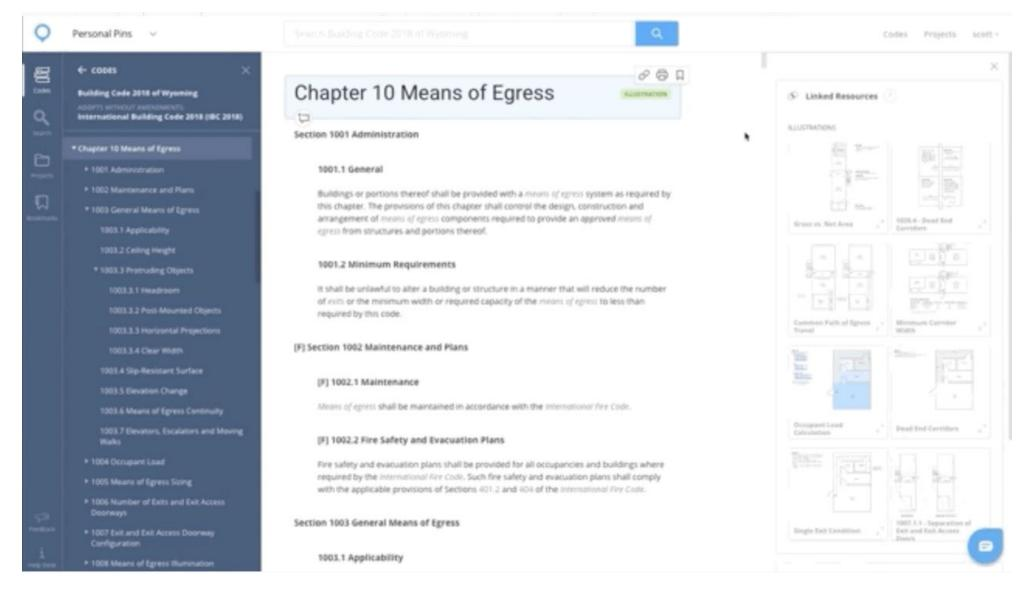
Emergency Preparedness: In the event of a medical emergency during an MRI scan, the MRI suite should be equipped with emergency response equipment and protocols to ensure that patients receive prompt medical attention. This may include emergency call buttons, medical gas outlets, and crash carts stocked with essential supplies.

HVAC Systems: Proper heating, ventilation, and air conditioning (HVAC) systems are essential in an MRI suite to maintain a comfortable temperature and humidity level for patients and staff, as well as to prevent equipment overheating and ensure the integrity of the MRI scanner.

Control Room: The control room houses the MRI scanner control console and monitoring equipment, allowing technologists to operate the scanner safely from a separate room while observing the patient through a window or video monitor.

Utility Connections: The MRI suite must be equipped with appropriate utility connections, including electrical outlets, data ports, and medical gas lines, to support the operation of the MRI scanner and other equipment in the suite. By addressing these components and considerations, architects can design MRI suites that provide a safe, comfortable, and efficient environment for both patients and staff within a medical facility.

UP CODES - FINDING BUILDING CODES



"AI IS ALREADY DEMONSTRATING IT HAS THE POWER TO COMPLETELY REVOLUTIONIZE THE ARCHITECTURAL WORKFLOW, WHETHER IT BE GENERATING VISUALS BASED ON TEXT PROMPTS OR ENHANCING RENDER QUALITY AT THE CLICK OF A BUTTON."

- Chaos and Architizer, the State of AI in Architecture Report

GENERATIVE DESIGN TOOLS

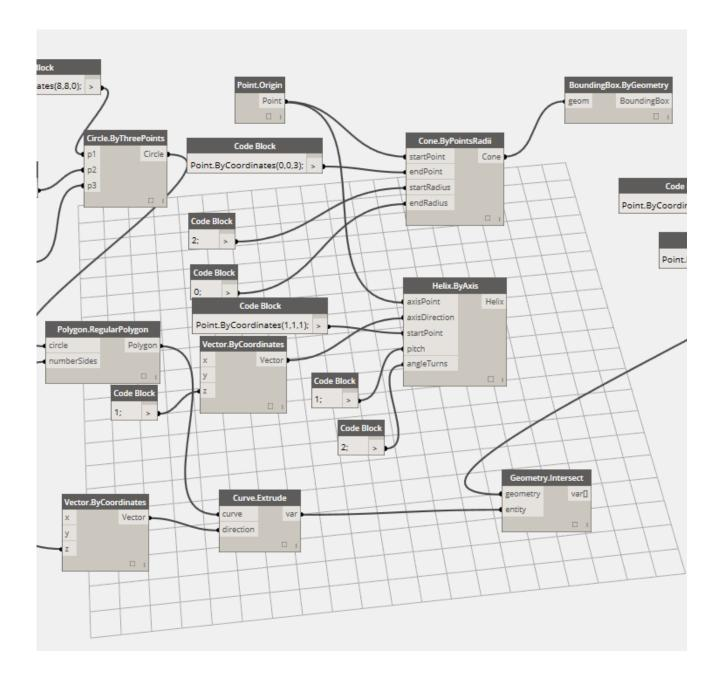
Generative design tools utilize artificial intelligence and computational techniques to explore a vast design space and generate a diverse set of design solutions. These tools have the potential to revolutionize various industries by automating and optimizing the design process.



DYNAMO

Dynamo is an open-source visual programming language for Autodesk Revit, written by engineers and construction experts. It is a programming tool that permits you to type lines of codes and scripts, while also developing an algorithm that consists of nodes.

Dynamo helps you create programs by using graphic elements called "nodes". It's a method of programming better appropriate for visually oriented types, like architects and engineers, or even BIM developers.



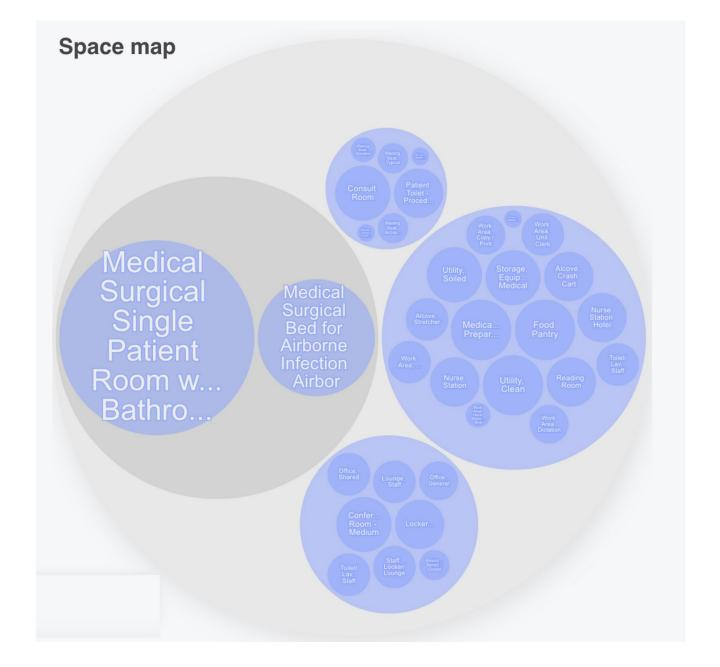
HYPAR

Hypar is a design automation platform for buildings. Anyone, anywhere can create and share design logic so everyone can build better. Hypar delivers sector-specific applications, like our workplace planning solution, powered by our platform.



FORSIGHT

Forsight is a functional space programming tool based on population and burden of diseases to determine functional space requirements based on rules



"WITH GREAT POWER COMES GREAT RESPONSIBILITY."

VOLTAIRE

"TRUST, BUT VERIFY." PROVERB

"ASSUMING TRUST, BUT ALWAYS VERIFY."

FRAME OF MIND

WHERE DOES THE PRACTICE ACT, FIT IN?

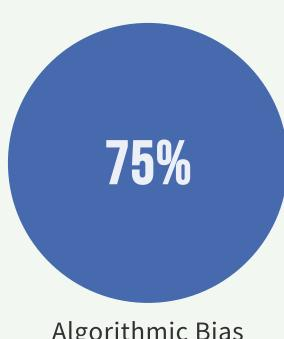
A QUESTION TO BE CONSIDERED

HUMAN + MACHINE

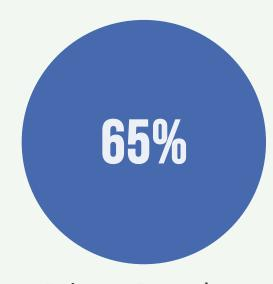
We will coexist, stronger, if we can act together

RISKS AND CHALLENGES

Likelihood of occurrence with generative design tools



Algorithmic Bias (Especially in LLM's)



Privacy Breaches
(In the end product, but possibly in the making)



Malicious Misuse (Both practitioners and imposters)



Regulatory Compliance Issues

(How the algorithms are informed)

FUTURE THOUGHTS

Adoption of Ethical AI Frameworks and Governance

Integration of Explainable AI Systems

Development of AI for Social Good

Focus on Privacy and Data Security

THOUGHTS? QUESTIONS?

Open to feedback and discussion



CALIFORNIA ARCHITECTS BOARD

